

# DMT142 Miniature Dewpoint Transmitter for OEM Applications



The Vaisala DRYCAP\* Dewpoint Transmitter DMT142 is an ideal choice for small compressed air dryers, plastic dryers and other OEM applications.

The Vaisala DRYCAP® Dewpoint Transmitter DMT142 is a miniature dewpoint measurement instrument for industrial OEM applications like air dryers and plastic dryers. Due to its compact size and low-maintenance technology, dewpoint measurement can now be included in even the smallest air dryers.

## Vaisala DRYCAP® performance

The long-term high performance is achieved with Vaisala DRYCAP\* technology, which includes innovations like the patented autocalibration feature. Because the sensor fully withstands getting wet, the transmitter performs exceptionally well in applications that occasionally experience process water spikes, such as pipeline condensation during a system failure or start-up. The sensor is also immune to particulate contamination, oil vapor and most chemicals, and is insensitive to the flow rate.

### Long calibration interval

The DMT142 has one of the longest calibration intervals available, typically two years. Additionally, the hand-held DM70 from Vaisala can be used to confirm the performance of the DMT142 without disconnecting the transmitter. If there is need for adjustment, the transmitter can be sent to Vaisala Service.

### Low maintenance need due to innovative autocalibration

The DMT142 uses a patented autocalibration procedure to detect measurement inaccuracies and automatically make corrections to the calibration curve if needed. Autocalibration works while the process is running, and usually the user will not even realize it has taken place.

### Small, rugged and intelligent

The DMT142 is designed for extreme conditions that require protection

#### **Features/Benefits**

- Miniature size dewpoint transmitter for e.g. small industrial dryer applications
- Vaisala DRYCAP\* technology with auto-calibration
- Long calibration interval saves maintenance costs
- Dewpoint measurement range -60...+60 °C (-76...+140 °F) with an accuracy ±3 °C (±5.4 °F)
- Withstands condensation
- Fast response time
- Can be installed directly into systems at 50 bar<sub>a</sub> (725 psia) maximum pressure
- IP65 (NEMA 4) housing protects from dust, dirt and splashed water
- Compatible with Vaisala DRYCAP\* Hand-Held Dewpoint Meter DM70
- NIST traceable (certificate included)

against dust, dirt and splashed water. The transmitter can be installed directly into pressurized systems at 50 bar (725 psia) maximum pressure.

### **Easy installation**

The DMT142 has a variety of features to choose from, including different output and installation options. Due to its small size and light weight, the DMT142 is quickly and easily installed in tight spaces or in small-size pipelines. Units are delivered installation-ready. If necessary, the output can be rescaled via the serial interface.



### **Technical Data**

### **Measured variables**

**Dewpoint temperature** 

Measurement range -80...+60 °C (-112...+140 °F) T (see graph below)

-60...+60 °C (-76...+140 °F) T Standard version

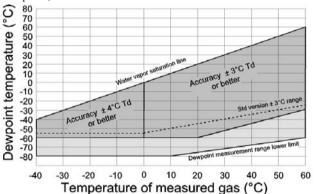
Analog output scalings

option 1 -80...+20 °C (-112...+68 °F) T -60...+40 °C (-76...+104 °F) T option 2 free scaling option 3

Accuracy (-60...+60°C / -76...+140 °F) ±3 °C (±5.4 F) T<sub>a</sub>

Standard version (-50...+60°C / -58...+140 °F)

(when the dewpoint is below 0 °C (32 °F), the transmitter outputs frostpoint)



Dewpoint accuracy range for the extended version. Standard version with dotted line.

Response time 63% [90%] at +20 °C gas temperature and 1 bar

 $-60 -> -20 \,^{\circ}\text{C T}_{d} (-76 -> -4 \,^{\circ}\text{F T}_{d})$  $-20 -> -60 \,^{\circ}\text{C T}_{d}^{\dagger} (-4 -> -76 \,^{\circ}\text{F T}_{d}^{\dagger})$ 5 s [10 s] 45 s [10 min]

ppm volume concentration

Measurement range 70...200 000 ppm Accuracy at +20 °C (+68 °F), 1013 mbar 7.3 ppm + 9.2% of reading

**Operating environment** 

Temperature \* 0...+60 °C (+32...+140 °F) Relative humidity 0...100 %RH Pressure \*) 0...50 bar (725 psia) Sample flow rate no effect for measurement accuracy

\*) For extended temperature down to -40 °C (-40 °F) or pressure up to 50 bar (725 psia) the supply voltage must be 24...28 VDC.

### **Outputs**

Analog output (scalable) 4...20 mA (3-wire) 0...1 V0...5 V Resolution for current output 0.002 mA Resolution for voltage output 0.3 mV Typical temperature dependence 0.005% of span / °C 4-pin M8 (IEC 60947-5-2) connection cable with snap-on or thread locking available RS232 serial line for service use with DMT142RS cable

### General

Vaisala DRYCAP® 180D Sensor Measured gases non-corrosive gases (SF6 gas with special model)

Recommended calibration interval to confirm the specified accuracy 2 years Operating voltage with voltage output 12...28 VDC 18...28 VDC Operating voltage with current output Supply current normal measurement 10 mA + load current during self-diagnostics max. 220 mA pulsed Load for current output max. 500 ohm

Load for voltage output min. 10 kohm Housing material stainless steel body (AISI 316L) plastic cap (ABS/PC) Sensor protection stainless steel sintered filter (part. no. DRW010335)

G1/2" ISO 228-1 thread Mechanical connection with bonded seal ring (U-seal) Housing classification IP65 (NEMA 4) Storage temperature range -40...+80 °C (-40...+176 °F) Weight 118 g (4.16 oz)

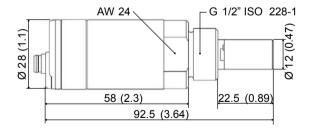
Complies with EMC standard EN61326-1, Electrical equipment for measurement, control and laboratory use EMC requirements; Industrial environment.

### Accessories

Output cable M8, snap-on connector, 2 meters 211598 Output cable M8, thread connector, 0.3 meters HMP50Z032 Output cable M8, thread connector, 3 meters HMP50Z300 Connection cable for DM70 211917ZZ Service cable for serial line DMT142RS Sampling cells basic sampling cell DMT242SC with Swagelok 1/4" male connectors DMT242SC2 with quick connector and leak screw DSC74 two-pressure sampling cell DSC74B cooling/venting coil DMCOIL See DM70 / Portable Sampling Systems and Sampling Cells for further information about sampling cells available.

#### **Dimensions**

DMT142 dimensions in mm (inches).



### Wiring

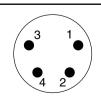
Wiring of the connector

1 = VDC supply + (brown)

2 = signal sense - (voltage output only) (white)

3 = VDC supply - (blue)

4 = signal + (black)



DRYCAP° is a registered trademark of Vaisala. Specifications subject to change without prior notice. ©Vaisala Oyj

